DMRT3 Antibody

AssayGenie 🗳

PACO16193

Product Information

Size:

50ul

Reactivity:

Human, Mouse, Rat

Source:

Rabbit

Isotype:

lgG

Applications:

ELISA, WB, IHC

Recommended dilutions:

ELISA:1:2000-1:5000, WB:1:500-1:2000, IHC:1:100-1:300

Protein Background:

The DMRT (doublesex and mab-3 related transcription factor) genes encode a large family of transcription factors that are related to the Drosophila doublesex proteins. Expressed primarily in the gonads, DMRT proteins contain cysteine-rich DNA-binding motifs and are thought to play an important role in sexual development. DMRT3 (doublesex and mab-3 related transcription factor 3), also known as DMRTA3, is a 472 amino acid, protein that contains one DM DNA-binding domain and belongs to the DMRT family. Localized to the nucleus, DMRT3 is expressed specifically in testis and is thought to regulate transcriptional events during early sexual development. The gene encoding DMRT3 maps to human chromosome 9, which houses over 900 genes and comprises nearly 4% of the human genome.

Gene ID:

DMRT3

Uniprot

Q9NQL9

Synonyms:

doublesex and mab-3 related transcription factor 3

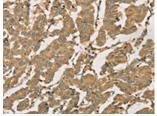
Immunogen:

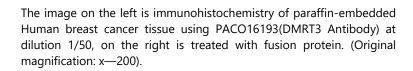
Fusion protein of human DMRT3.


Storage:

-20° C, pH7.4 PBS, 0.05% NaN3, 40% Glycerol

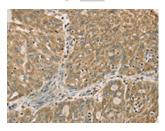
Product Images







Gel: 8%SDS-PAGE, Lysate: 40 μ g, Lane: Human testis tissue, Primary antibody: PACO16193(DMRT3 Antibody) at dilution 1/550, Secondary antibody: Goat anti rabbit IgG at 1/8000 dilution, Exposure time: 20 seconds.



The image on the left is immunohistochemistry of paraffin-embedded Human ovarian cancer tissue using PACO16193(DMRT3 Antibody) at dilution 1/50, on the right is treated with fusion protein. (Original magnification: x—200).